# Source region magnetic field of STEREO CMEs

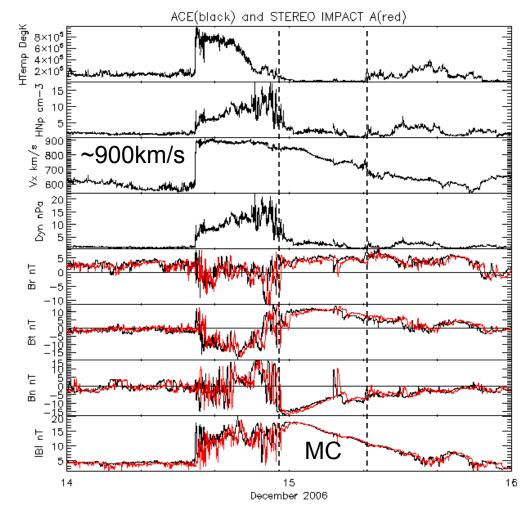
Yan Li, Benjamin Lynch, Janet Luhmann SSL UC Berkeley

#### The Magnetic Cloud of Dec. 14-15, 2006 at ACE and STEREO IMPACT A



#### Li, Lynch and Luhmann SSL UC Berkeley


- ACE at L1 Observed the ICME at ~900km/s.
- Left: T, Np, Vx, Dyn, Br,t,n, |B|.
- The ICME shock arrived at
- ~1400UT, and MC ~2300UT.
- STEREO IMPACT(A) IMF (Red) are overplotted on ACE data (Black). The ICME has a ~25min delayed at IMPACT, but features are otherwise almost identical.



Li, Lynch and Luhmann SSL UC Berkeley




#### SOHO LASCO Halo CME on 2006/12/13 02:54:04 UT



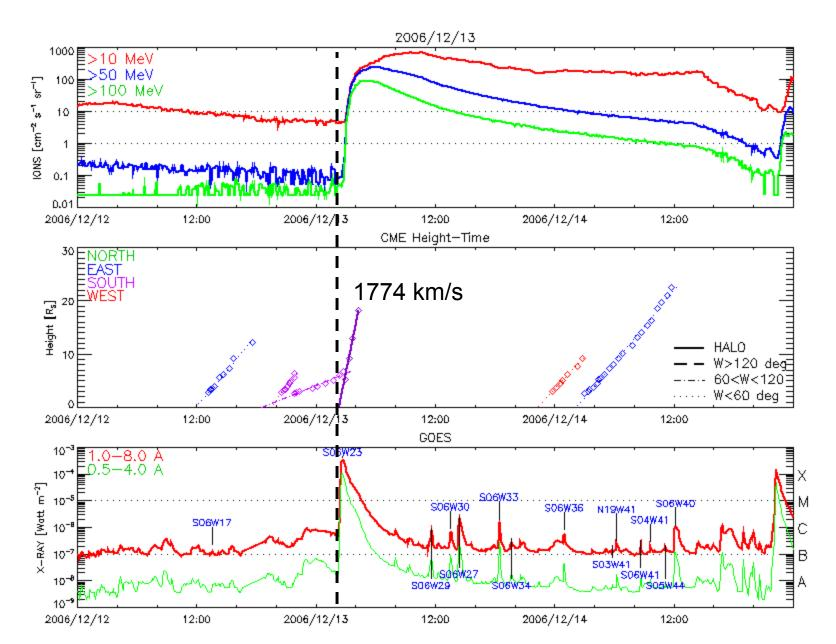
1774 km/s (CME catalog, Yashiro et al.)

C2: 2006/12/13 03:06 EIT: 2006/12/13 03:00

### Dec-13-2006 flare and CME



#### Yashiro et al.



## The Active region (AR10930) observed in multi-wavelength

#### NSO/SOLIS-VSM

630.2 nm Longitudinal

#### Photosphere Magnetic Field

AR10930

12/12/2006

16:13 UT



854.2 nm Longitudinal

#### Chromosphere Magnetic Field

AR10930

12/12/2006

18:13 UT



2006/12/12 19:04:44.3UT




2006/12/13 00:51:44.2UT

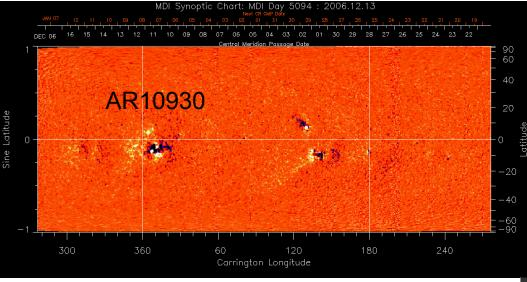


2006/12/13 07:01:44.1UT

1000 AR magnetc field and 500 **Evolution (MDI 96min)** Ο Dec 09 to 13, 2006 B Gauss -500 -1000 Dec 09 00:00 UT 2006-12-09T00:00:01.111Z -1500 09T00:00:01.1117 150 -2000 1.5×10<sup>6</sup> **Eruption** Time 1.4×10<sup>6</sup> 100 225 Mm c മ Total 1.3×10<sup>6</sup> 1.2×10<sup>6</sup> 10 20 30 50 0 40 60 Time 50 100 261 Mm 150 Ó

### Dec 13 2006 flare (HINODE SOT)



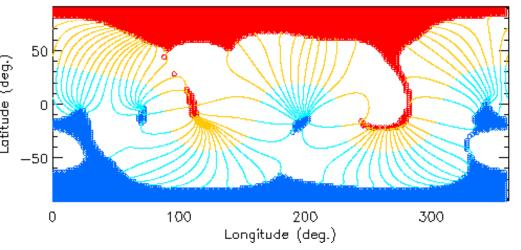


#### Li, Lynch and Luhmann SSL UC Berkeley

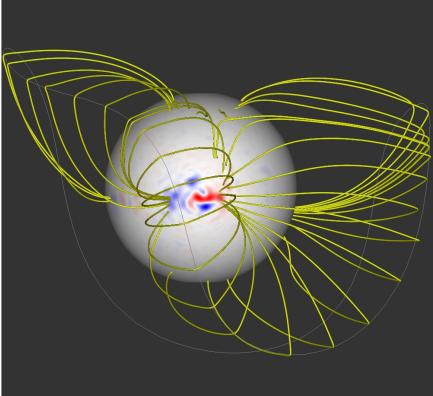


Left: Global solar magnetic field (MDI) for Dec. 13, 2006. The large active region (AR) 10930 is the source region of the CME.



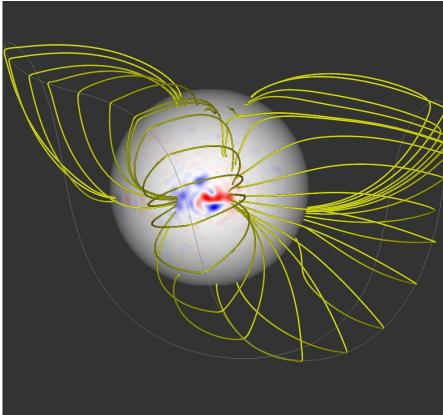


PFSS model based on MDI synoptic map.
Above: coronal holes and streamer arcade.
Right: 3D streamer arcade on magnetogram with center view of AR10930.
(Blue: + Red: - )

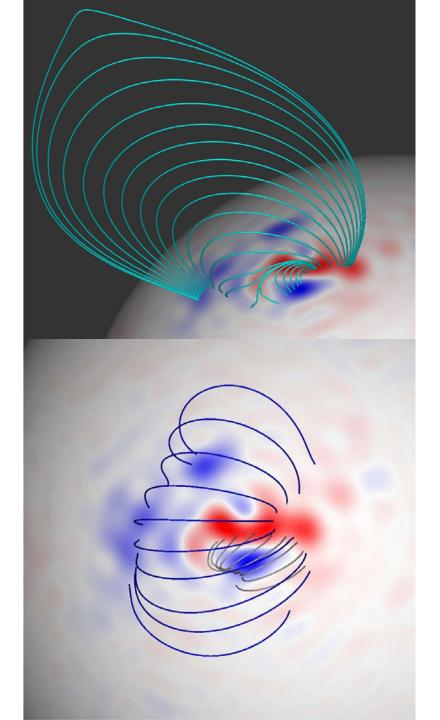




#### Li, Lynch and Luhmann SSL UC Berkeley



**Above**: 3D streamer arcade and AR10930. **Top-right**: Field arcades from photosphere to source surface over the erupting neutral line. No magnetic null point found at this resolution, but finer scale will be analyzed. **Bottom-right**: Near surface field arcades over the erupting neutral line.

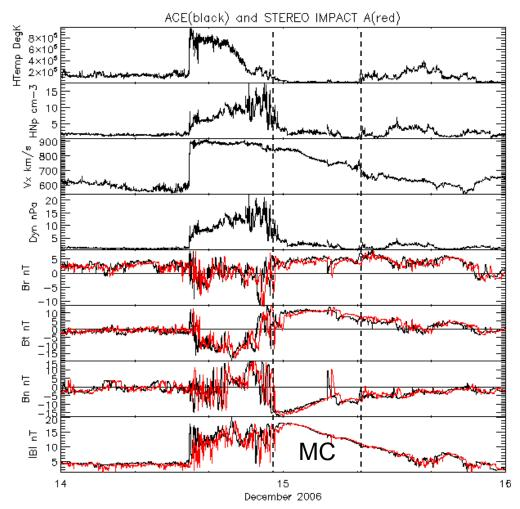


#### The Magnetic Cloud of Dec. 14-15, 2006 at ACE and STEREO IMPACT A



#### Li, Lynch and Luhmann SSL UC Berkeley


- STEREO IMPACT(A) IMF (Red) are overplotted on ACE data (Black).
- •The dashed lines mark the leading and trailing boundaries of the Magnetic Cloud.
- •The MC fluxrope orientation (see Ying Liu et al.) agrees better with the overlying streamer belt, and nearly orthogonal with the erupting neutral line and post-flare arcade.



### CME May-19-2007 13:24UT 958km/s (LASCO CME catalog, Yashiro et al.)

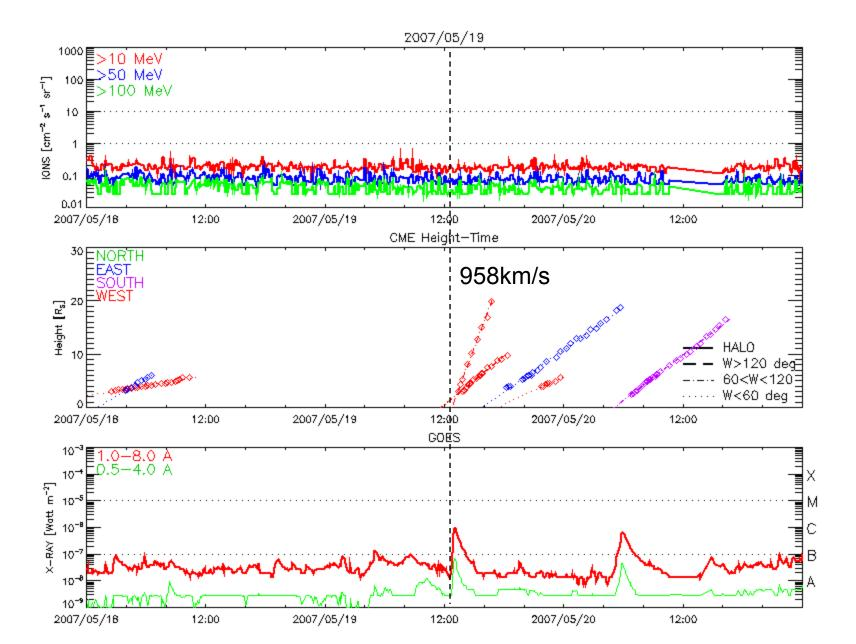
C2 difference images

C3 difference images



The eruption on May-19-2007 wavelet enhanced STEREO EUVI anaglyph movies by Dr. Guillermo Stenborg

#### Yashiro et al.



## The Active region (AR10956) observed in multi-wavelength

#### NSO/SOLIS-VSM


630.2 nm Longitudinal

> Photosphere Magnetic Field



05/18/2007

19:21 UT




854.2 nm Longitudinal

> Chromosphere Magnetic Field




05/18/2007

19:50 UT



#### Erupting Filament 19-May-2007 (BBSO Hα network)



After the Eruption 20-May-2007 (BBSO Hα network)




AR10956 in Soft X-Ray (HINODE) before the eruption

2007/05/19 11:26:43.0UT




AR10956 in Soft X-Ray (HINODE) after the eruption

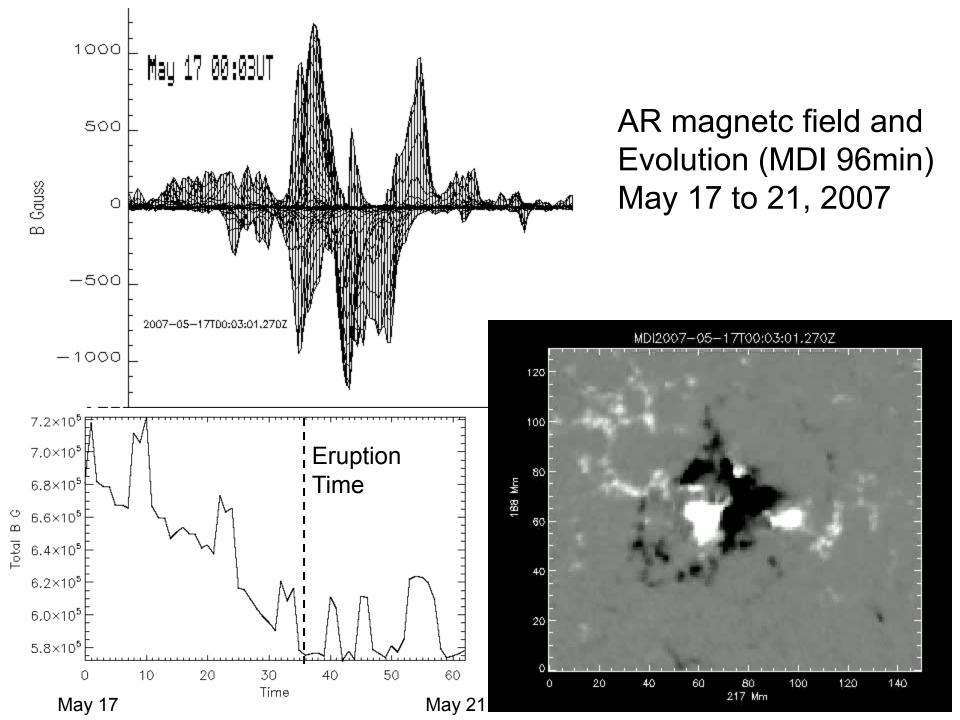
2007/05/19 18:03:02.4UT



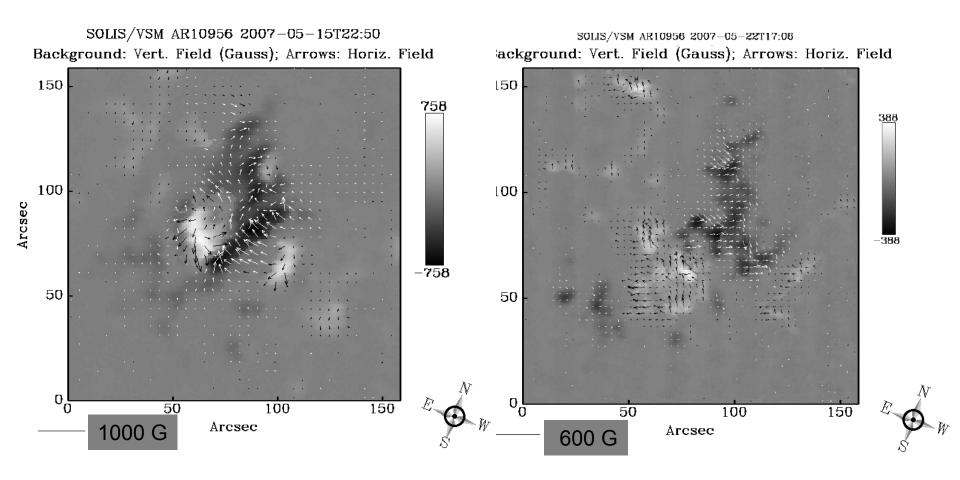
AR10956 In EUV171 (TRACE Mosaic) May 19 00:09 UT



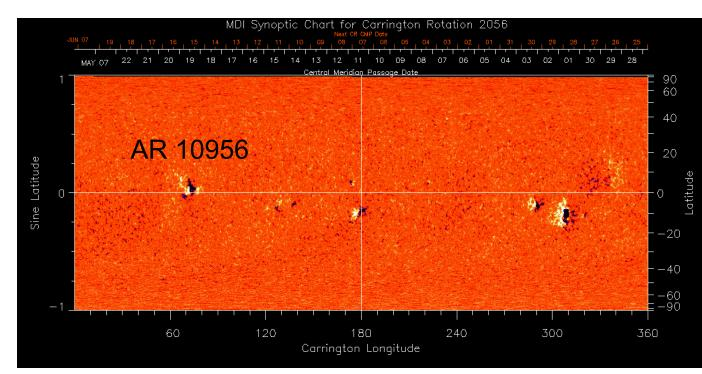
AR10956 In EUV171 (TRACE Mosaic) May 21 00:09 UT



## Vector magetic field (NSO SOLIS) on May 15 and 22

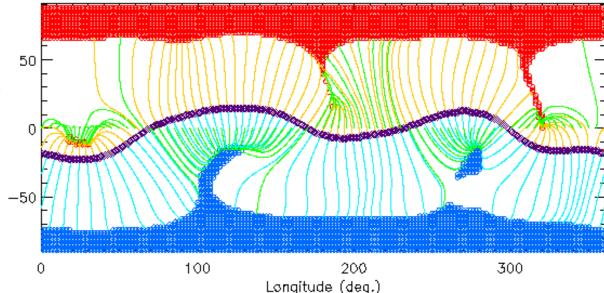


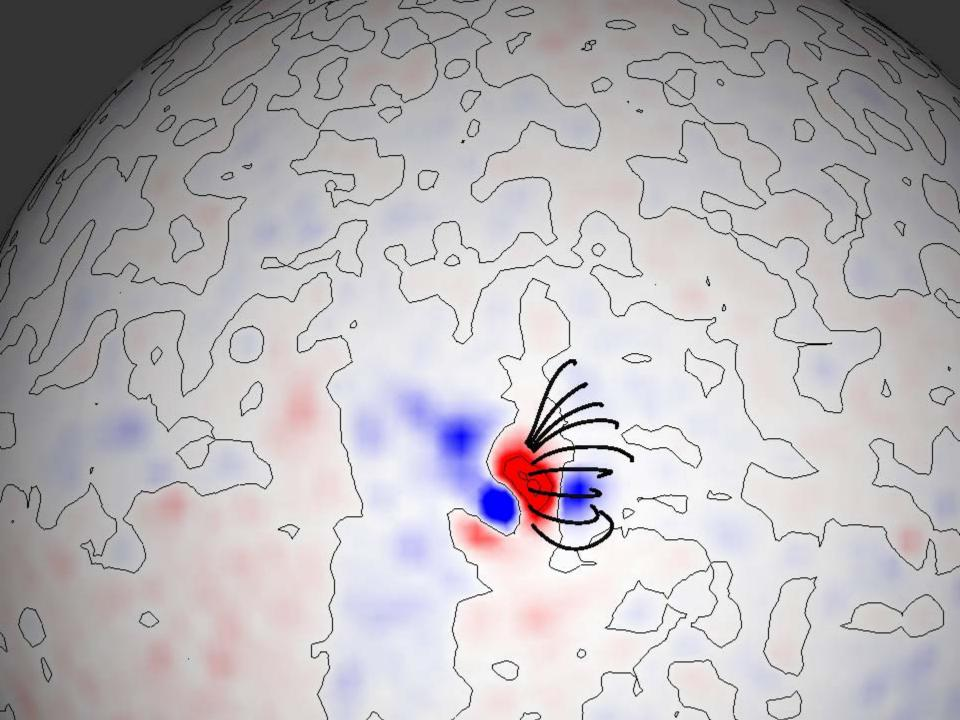
MDI synoptic map A proxy of the global solar magnetic field. White: + Black: -

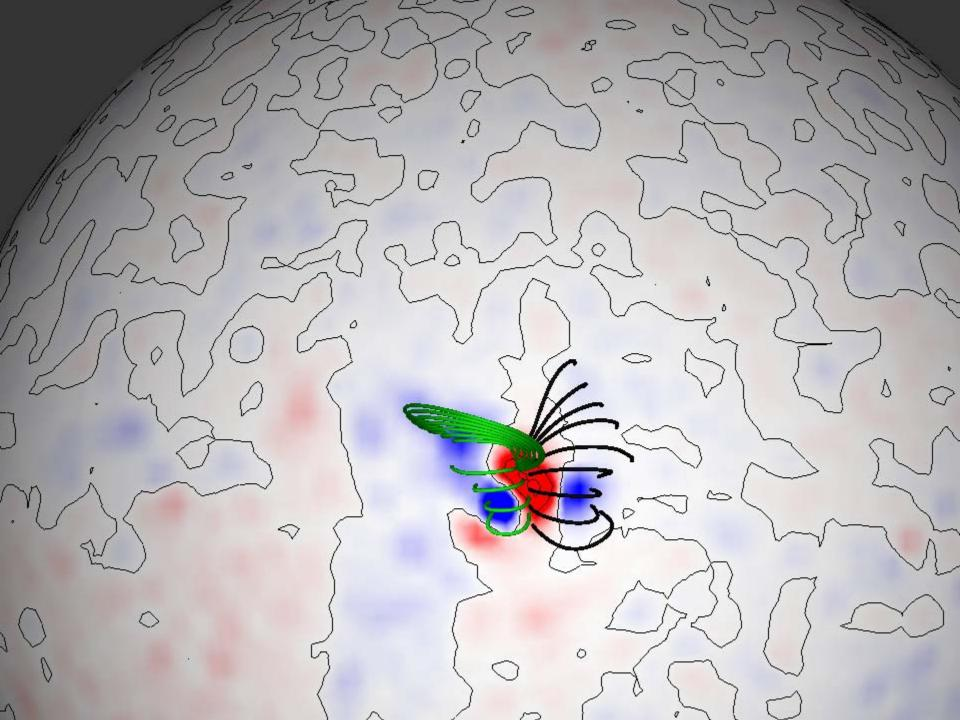


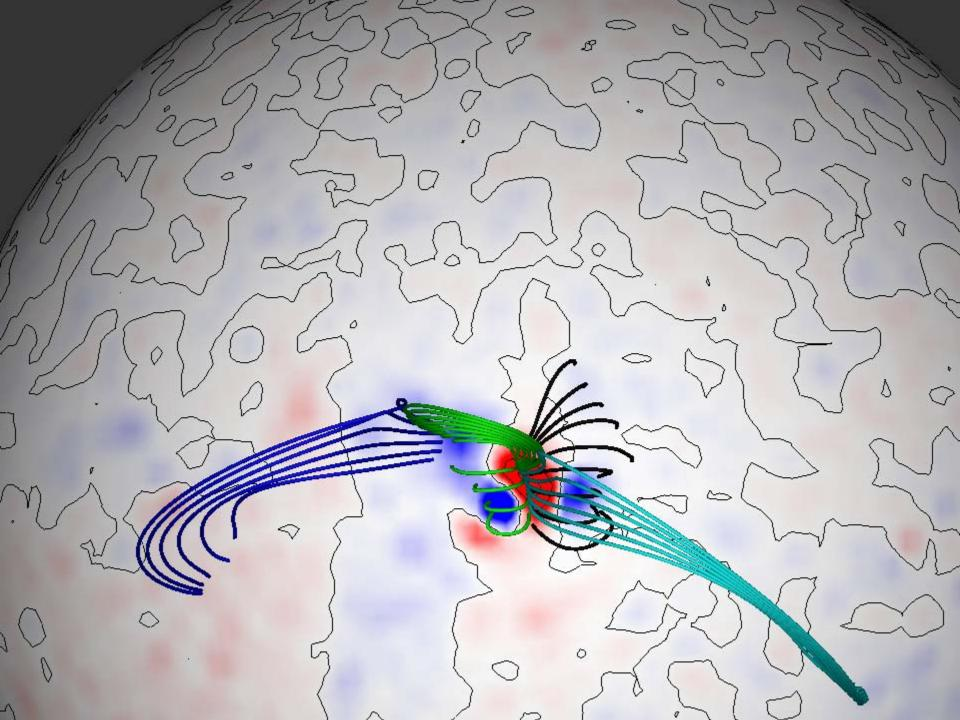
CR2056

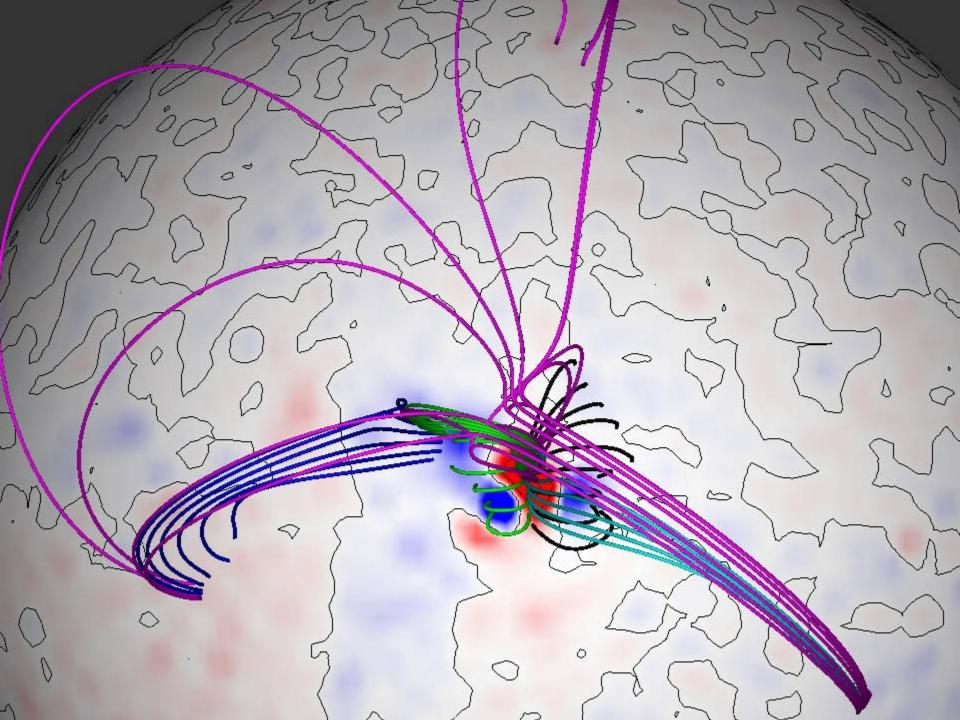
Coronal magnetic Structure by PFSS model Red: coronal holes -; Orange and aqua lines: ( streamer belt; Purple: heliospheric current sheet; Green lines: equatorial field lines. Blue: coronal holes +

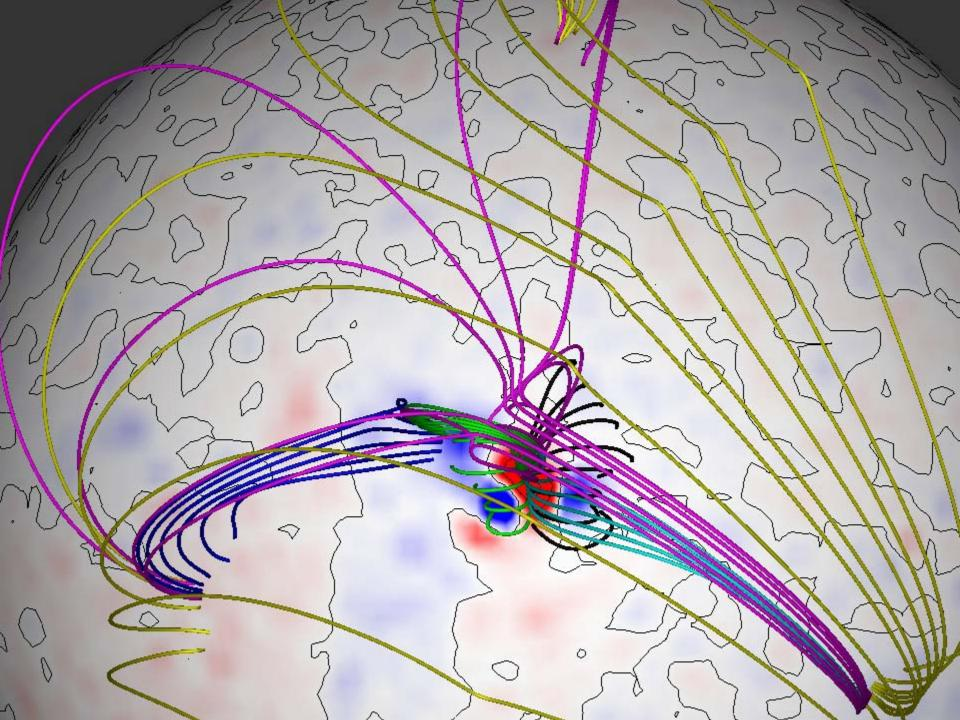


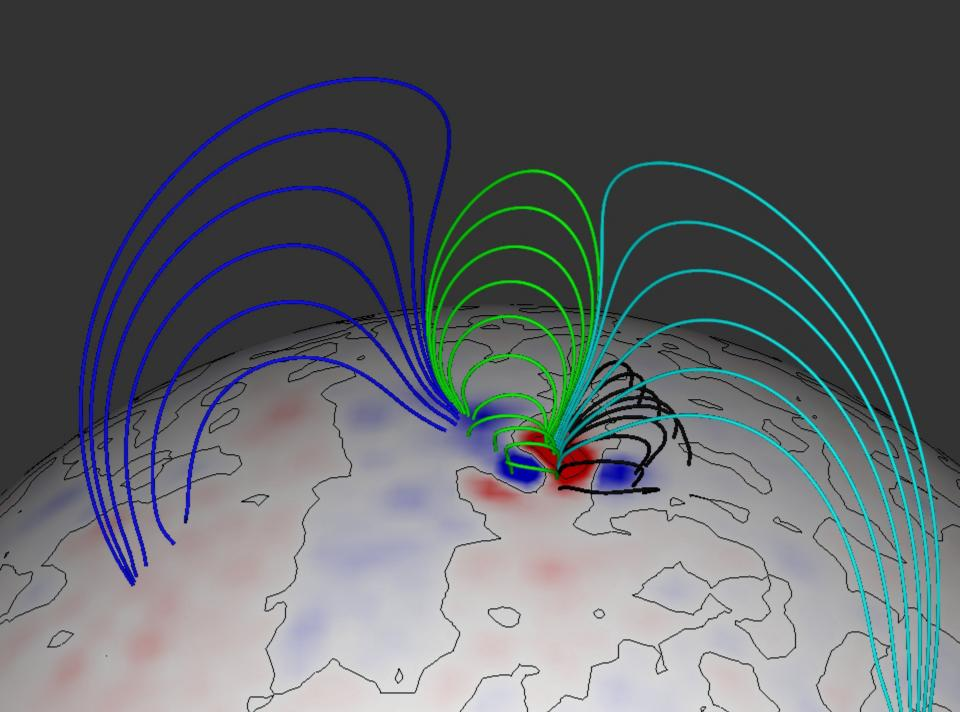


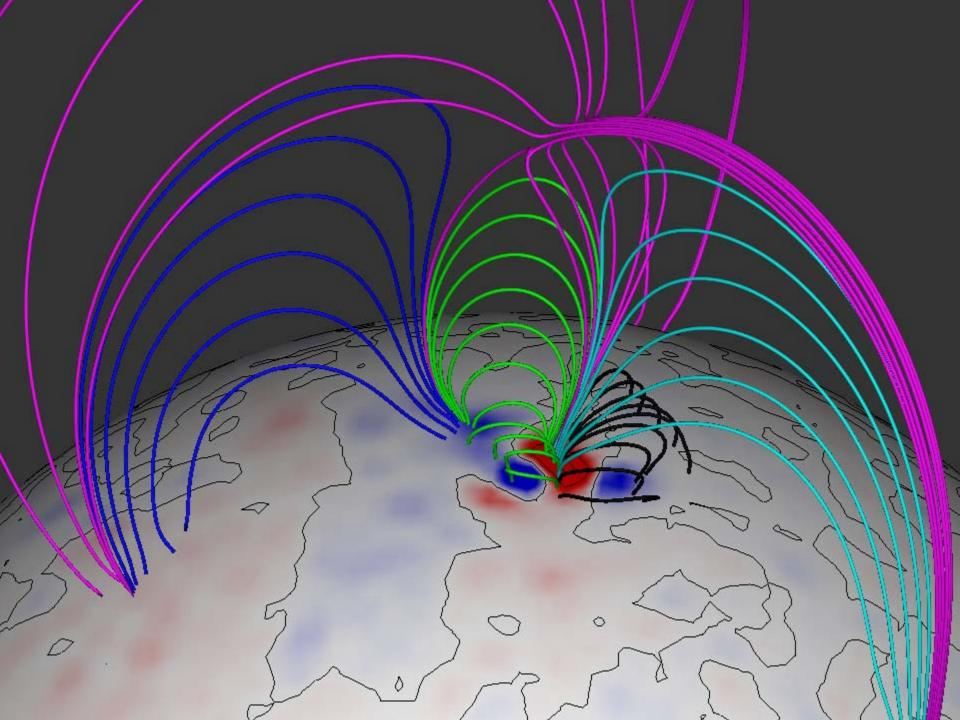










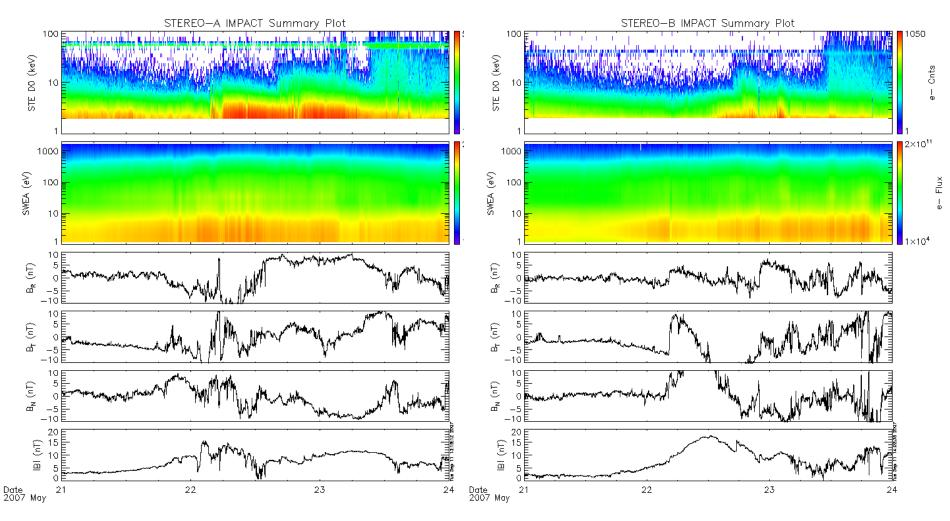


## Summary plots and events page at http://sprg.ssl.berkeley.edu/impact/

May 21 – May 23, 2007

STEREO-A IMPACT

STEREO-B IMPACT



## Goals

- CME initiation
- CME and ICME connection